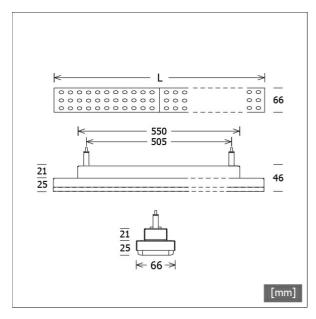
Pendant

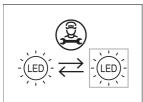


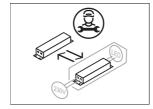
LUZ-PT13 102.830.BW



| Colours | Article no. | EAN |
|---------|-------------|---------------|
| silver | 666540 | 4043544758552 |
| black | 666541 | 4043544758569 |
| white | 666542 | 4043544758576 |







Description









- pendant luminaire in rectangular design for track mounting
- batwing light distribution for special requirements of goods lighting (e.g. ways between shelves)
- outstanding ease of maintenance
- no UV and thermal emissions
- housing made from sheet steel
- protruding lens optics made from matt PMMA
- wire-rope suspension 2-fold with height adjustment and 3-phase track adapter (length: 1500 mm, cable transparent)
- ballast (LED converter) integrated

Standard options







Special options











Lighting data / Norms

LED Modul / CRI 80 / 3000 K L90 B50 50.000 h

 Luminaire luminous flux
 2460 lm

 System efficiency
 131.55 lm/W

 Module efficiency
 160.00 lm/W

 UGR class
 ≤22

 Beam range
 Batwing

 Beam angle
 Batwing

Supply voltage 220 - 240 V / 50 - 60 Hz

Protection class | Type of protection | IP20

Dimensions / Weights

Length873 mmWidth66 mmHeight46 mmNet weight1.89 kgGross weight1.99 kg

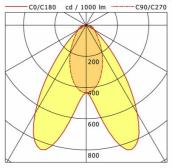
Pendant



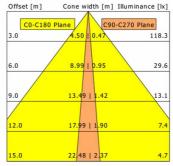
LUZ-PT13 102.830.BW

LUZ-PT13 102.830.BW

LUZ | Pendant Track (1xLED 19W 830/3000K 2460lm)



| | C0 | C90 | C180 | C270 | |
|-----|--------------|-----|------|------|--|
| 0° | 433 | 433 | 433 | 433 | |
| 15° | 785 | 349 | 785 | 349 | |
| 30° | 653 | 203 | 653 | 203 | |
| 45° | 209 | 99 | 209 | 99 | |
| 60° | 58 | 60 | 58 | 60 | |
| 75° | 26 | 41 | 26 | 41 | |
| 90° | 10 | 2 | 10 | 2 | |
| | cd / 1000 lm | | | | |



| η | LED | | |
|--------------------|--------------------------|--|--|
| Efficiency | 129 lm/W ↓ 99% / ↑ 1% | | |
| Direct/Indirect | | | |
| System Power | 19 W | | |
| UGR | X=4H, Y=8H | | |
| Reflection factors | 70/50/20 | | |
| UGR C0/C180 | 20.1 | | |
| UGR C90/C270 | 21.7 | | |
| CIE Flux Codes | 71 90 97 99 100 | | |
| Ra/CRI | >80 | | |

ITC

Accessories



ST-A 10/9000A-1-ST surface-mounted track ONETrack Advance with data bus (length: 1000 mm)



ST-A 20/9000A-2-ST surface-mounted track ONETrack Advance with data bus (length: 2000 mm)



ST-A 30/9000A-3-ST surface-mounted track ONETrack Advance with data bus (length: 3000 mm)



ST-A 40/9000A-4-ST surface-mounted track ONETrack Advance with data bus (length: 4000 mm)



ST-E 10/9000-1-R recessed track ONETrack with data bus (length: 1000 mm)



ST-E 20/9000-2-R recessed track ONETrack with data bus (length: 2000 mm)



ST-E 30/9000-3-R recessed track ONETrack with data bus (length: 3000 mm)



ST-E 40/9000-4-R recessed track ONETrack with data bus (length: 4000 mm)