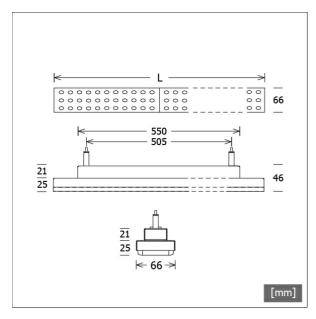
Pendant

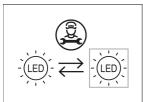


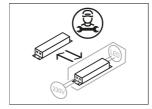
LUZ-PT15 108.840.BW



Colours	Article no.	EAN
silver	666606	4043544759214
black	666607	4043544759221
white	666608	4043544759238







Description









- pendant luminaire in rectangular design for track mounting
- batwing light distribution for special requirements of goods lighting (e.g. ways between shelves)
- outstanding ease of maintenance
- no UV and thermal emissions
- housing made from sheet steel
- protruding lens optics made from matt PMMA
- wire-rope suspension 2-fold with height adjustment and 3-phase track adapter (length: 1500 mm, cable transparent)
- ballast (LED converter) integrated

Standard options







Special options











Lighting data / Norms

LED Modul / CRI 80 / 4000 K

L90 B50 50.000 h
Lifetime L80 B50 100.000 h
L80 B20 50.000 h

System power54.1 WLuminaire luminous flux8470 lmSystem efficiency156.56 lm/WModule efficiency193.50 lm/WUGR class≤25Beam rangeBatwingBeam angleBatwing

Supply voltage 220 - 240 V / 50 - 60 Hz

Protection class | Type of protection | IP20

Dimensions / Weights

Length1447 mmWidth66 mmHeight46 mmNet weight2.94 kgGross weight3.10 kg

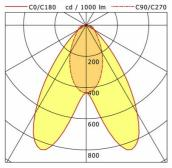
Pendant



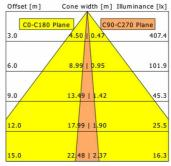
LUZ-PT15 108.840.BW

LUZ-PT15 108.840.BW

LUZ | Pendant Track (1xLED 54W 840/4000K 8470lm)



	C0	C90	C180	C270
0°	433	433	433	433
15°	785	349	785	349
30°	653	203	653	203
45°	209	99	209	99
60°	58	60	58	60
75°	26	41	26	41
90°	10	2	10	2
	cc	/ 1000 I	m	



η	LED		
Efficiency	157 lm/W ↓ 99% / ↑ 1%		
Direct/Indirect			
System Power	54 W		
GR X=4H, Y=			
Reflection factors	70/50/20		
UGR C0/C180	22.7		
UGR C90/C270	24.2		
CIE Flux Codes	71 90 97 99 100		
Ra/CRI	>80		

LTS

Accessories



ST-A 10/9000A-1-ST surface-mounted track ONETrack Advance with data bus

(length: 1000 mm)



ST-A 20/9000A-2-ST

surface-mounted track ONETrack Advance with data bus

(length: 2000 mm)



ST-A 30/9000A-3-ST

surface-mounted track ONETrack Advance with data bus (length: 3000 mm)



ST-A 40/9000A-4-ST

surface-mounted track ONETrack Advance with data bus

(length: 4000 mm)



ST-E 10/9000-1-R

recessed track ONETrack with data bus (length: 1000 mm)



ST-E 20/9000-2-R

recessed track ONETrack with data bus (length: 2000 mm)



ST-E 30/9000-3-R

recessed track ONETrack with data bus (length: 3000 mm)



ST-E 40/9000-4-R

recessed track ONETrack with data bus (length: 4000 mm)