LTS LOVE TO SHINE





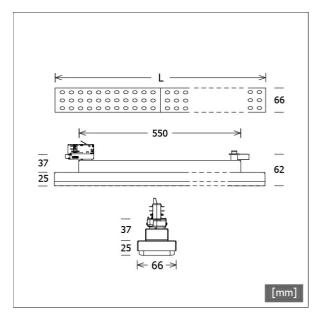


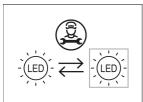


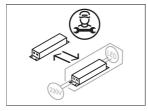
LUZ-T15 104.830.BW



| Colours | Article no. | EAN |
|---------|-------------|---------------|
| silver | 667093 | 4043544764072 |
| black | 667094 | 4043544764089 |
| white | 667095 | 4043544764096 |







Description

- track-mounted luminaire in rectangular design with batwing light distribution for special requirements of goods lighting (e. g. ways between shelves)
- outstanding ease of maintenance
- no UV and thermal emissions
- housing made from sheet steel
- protruding lens optics made from matt PMMA
- 3-phase track adapter
- ballast (LED converter) integrated

Standard options







Special options











Lighting data / Norms

Lamps LED Modul / CRI 80 / 3000 K

Lifetime L90 B50 50.000 h Lifetime L80 B50 100.000 h L80 B20 50.000 h

System power26.3 WLuminaire luminous flux4100 lmSystem efficiency155.89 lm/WModule efficiency160.00 lm/WUGR class≤22Beam rangeBatwingBeam angleBatwing

Supply voltage 220 - 240 V / 50 - 60 Hz

 $\begin{array}{ll} \textbf{Protection class} & \textbf{I} \\ \textbf{Type of protection} & \textbf{IP20} \end{array}$

Dimensions / Weights

 Length
 1447 mm

 Width
 66 mm

 Height
 62 mm

 Net weight
 2.82 kg

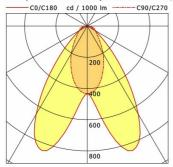
 Gross weight
 2.97 kg

Ceiling and Pendant Luminaires rectangular · LUZ Track-Mounted

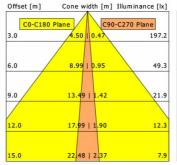


LUZ-T15 104.830.BW

LUZ | Track-Mounted (1xLED 26W 830/3000K 4100lm)



| | | C0 | C90 | C180 | C270 |
|---|-----|-----|--------|------|------|
| | 0° | 433 | 433 | 433 | 433 |
| | 15° | 785 | 349 | 785 | 349 |
| - | 30° | 653 | 203 | 653 | 203 |
| | 45° | 209 | 99 | 209 | 99 |
| | 60° | 58 | 60 | 58 | 60 |
| | 75° | 26 | 41 | 26 | 41 |
| | 90° | 10 | 2 | 10 | 2 |
| | | cd | / 1000 | m | |



| η | LED | | |
|--------------------|-----------------|--|--|
| Efficiency | 158 lm/W | | |
| Direct/Indirect | ↓ 99% / ↑ 1% | | |
| System Power | 26 W | | |
| UGR | X=4H, Y=8H | | |
| Reflection factors | 70/50/20 | | |
| UGR C0/C180 | 20.1 | | |
| UGR C90/C270 | 21.7 | | |
| CIE Flux Codes | 71 90 97 99 100 | | |
| Ra/CRI | >80 | | |

TS

Accessories



ST-A 10/9000A-1-ST

surface-mounted track ONETrack Advance with data bus (length: 1000 mm)



ST-A 20/9000A-2-ST

surface-mounted track ONETrack Advance with data bus

(length: 2000 mm)



ST-A 30/9000A-3-ST

surface-mounted track ONETrack Advance with data bus (length: 3000 mm)



ST-A 40/9000A-4-ST

surface-mounted track ONETrack Advance with data bus

(length: 4000 mm)



ST-E 10/9000-1-R

recessed track ONETrack with data bus (length: 1000 mm)



ST-E 20/9000-2-R

recessed track ONETrack with data bus (length: 2000 mm)



ST-E 30/9000-3-R

recessed track ONETrack with data bus (length: 3000 mm)



ST-E 40/9000-4-R

recessed track ONETrack with data bus (length: 4000 mm)