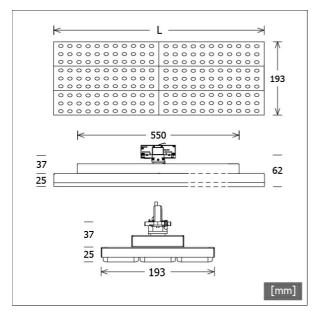
Central Adapter

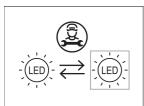


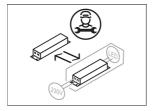
LUZ-TZ32 105.830.BW



Colours	Article no.	EAN	
silver	667537	4043544768346	
black	667538	4043544768353	
white 667539		4043544768360	







Description







- track-mounted luminaire in rectangular design with rotatable central adapter and batwing light distribution for special requirements of goods lighting (e.g. ways between shelves)
- outstanding ease of maintenance
- no UV and thermal emissions
- · housing made from sheet steel
- protruding lens optics made from matt PMMA
- · 3-phase track adapter
- ballast (LED converter) integrated

Standard options









Special options









Lighting data / Norms

Lamps LED Modul/CRI 80/3000 K L90 B50 50.000 h Lifetime L80 B50 100.000 h L80 B20 50.000 h

System power 31.6 W Luminaire luminous flux 4910 lm System efficiency 155.37 lm/W Module efficiency 160.00 lm/W **UGR class** ≤22

Beam range Batwing Beam angle Batwing

220 - 240 V / 50 - 60 Hz Supply voltage

Protection class Type of protection IP20

Dimensions / Weights

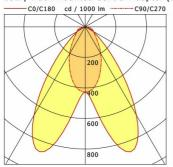
Length 587 mm Width 193 mm Height 62 mm Net weight 2.65 kg Gross weight 2.80 kg

Central Adapter



LUZ-TZ32 105.830.BW

LUZ | Track-Mounted Central Adapter (1xLED 32W 830/3000K 4910lm)



	C0	C90	C180	C270
0°	427	427	427	427
15°	800	345	800	345
30°	669	203	669	203
45°	213	102	213	102
60°	59	62	59	62
75°	23	42	23	42
90°	4	2	4	2
cd / 1000 lm				

LDC unsuitable for cone representation.
The C90 angle is oversized.

η	LED		
Efficiency	153 lm/W		
Direct/Indirect	↓ 99% / ↑ 1%		
System Power	32 W		
UGR	X=4H, Y=8H		
Reflection factors	70/50/20		
UGR C0/C180	20.2		
UGR C90/C270	21.9		
CIE Flux Codes	72 91 98 99 100		
Ra/CRI	>80		

TS

Accessories



ST-A 10/9000A-1-ST

surface-mounted track ONETrack Advance with data bus (length: 1000 mm)



ST-A 20/9000A-2-ST

surface-mounted track ONETrack Advance with data bus (length: 2000 mm)



ST-A 30/9000A-3-ST

surface-mounted track ONETrack Advance with data bus (length: 3000 mm)



ST-A 40/9000A-4-ST

surface-mounted track ONETrack Advance with data bus (length: 4000 mm)



ST-E 10/9000-1-R

recessed track ONETrack with data bus (length: 1000 mm)



ST-E 20/9000-2-R

recessed track ONETrack with data bus (length: 2000 mm)



ST-E 30/9000-3-R

recessed track ONETrack with data bus (length: 3000 mm)



ST-E 40/9000-4-R

recessed track ONETrack with data bus (length: 4000 mm)