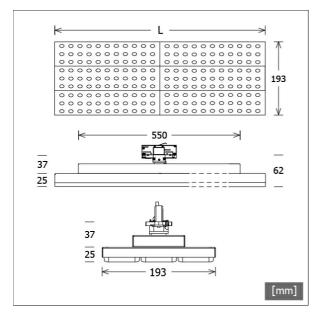
Central Adapter

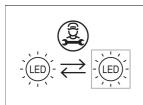


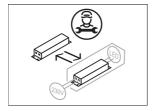
LUZ-TZ32 110.830.BW/DALI-ST



| Colours | Article no. | EAN |
|---------|-------------|---------------|
| silver | 667552 | 4043544768490 |
| black | 667553 | 4043544768506 |
| white | 667554 | 4043544768513 |







Description









- track-mounted luminaire in rectangular design with rotatable central adapter and batwing light distribution for special requirements of goods lighting (e.g. ways between shelves)
- outstanding ease of maintenance
- no UV and thermal emissions
- · housing made from sheet steel
- protruding lens optics made from matt PMMA
- 3-phase track adapter DALI (ONETrack)
- ballast (LED converter) integrated (with DALI dimming)

Standard options





Special options



Beam angle









Batwing

Lighting data / Norms

Lamps LED Modul/CRI 80/3000 K L90 B50 50.000 h Lifetime L80 B50 100.000 h L80 B20 50.000 h System power 64.8 W

Luminaire luminous flux 9740 lm System efficiency 150.30 lm/W Module efficiency 160.00 lm/W **UGR class** ≤25 Beam range Batwing

Supply voltage 220 - 240 V / 50 - 60 Hz

Protection class IP20 Type of protection

Dimensions / Weights

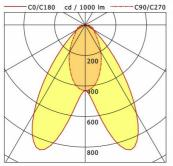
Length 587 mm Width 193 mm Height 62 mm Net weight 2.76 kg Gross weight 2.91 kg

Central Adapter



LUZ-TZ32 110.830.BW/DALI-ST

LUZ | Track-Mounted Central Adapter (1xLED 65W 830/3000K 9740lm)



| | C0 | C90 | C180 | C270 |
|--------------|-----|-----|------|------|
| 0° | 430 | 430 | 430 | 430 |
| 15° | 800 | 346 | 800 | 346 |
| 30° | 670 | 203 | 670 | 203 |
| 45° | 213 | 102 | 213 | 102 |
| 60° | 59 | 63 | 59 | 63 |
| 75° | 22 | 43 | 22 | 43 |
| 90° | 4 | 2 | 4 | 2 |
| cd / 1000 lm | | | | |

LDC unsuitable for cone representation.
The C90 angle is oversized.

| η | LED 150 lm/W ↓ 99% / ↑ 1% 65 W | |
|--------------------|---|--|
| Efficiency | | |
| Direct/Indirect | | |
| System Power | | |
| UGR | X=4H, Y=8H | |
| Reflection factors | 70/50/20 | |
| UGR C0/C180 | 22.6 | |
| UGR C90/C270 | 24.3 | |
| CIE Flux Codes | 72 91 98 99 100 | |
| Ra/CRI | >80 | |

LTC

Accessories



ST-A 10/9000A-1-ST

surface-mounted track ONETrack Advance with data bus (length: 1000 mm)



ST-A 20/9000A-2-ST

surface-mounted track ONETrack Advance with data bus (length: 2000 mm)



ST-A 30/9000A-3-ST

surface-mounted track ONETrack Advance with data bus (length: 3000 mm)



ST-A 40/9000A-4-ST

surface-mounted track ONETrack Advance with data bus (length: 4000 mm)



ST-E 10/9000-1-R

recessed track ONETrack with data bus (length: 1000 mm)



ST-E 20/9000-2-R

recessed track ONETrack with data bus (length: 2000 mm)



ST-E 30/9000-3-R

recessed track ONETrack with data bus (length: 3000 mm)



ST-E 40/9000-4-R

recessed track ONETrack with data bus (length: 4000 mm)



ZB-OR DONGLE

Organic Response IR dongle kit



ZB-OR GATEWAY

Organic Response IoT Gateway Cascade Series



ZB-OR-T SENSOR

Organic Response sensor for track mounting