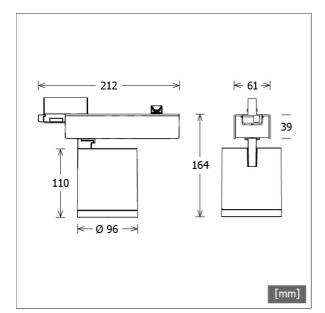
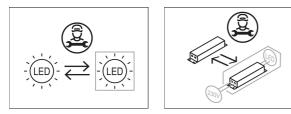
# Track-Mounted Spotlights · Scout Next

# SCOUT 203.50.2/B



Colours	Article no.	EAN
silver	660661	4043544694874
black	660662	4043544694881
white	660663	4043544694898







### Description

- flexible track-mounted spotlight in separated design with cylindrical light-head for special lighting of bakery products
- light-head rotates through 355° and pivots through 90° via integrated articulated arm
- outstanding ease of maintenance
- no UV and thermal emissions
- light-head made from die-cast aluminium
- innovative thermal management with design-integrated passive cooling
- high performance specular aluminium reflector with precise symmetrical beam characteristic for high luminous efficiency and glare-free lighting
- ballast housing made from aluminium
- clear and reflection-free EnergyVision safety glass
- 3-phase track adapter
- ballast (LED converter) integrated

### Standard options



## Special options



# Lighting data / Norms

Lamps EPREL light sources

#### Lifetime

System power Luminaire luminous flux System efficiency Module efficiency UGR class Beam range Beam angle Supply voltage Protection class

I IP20

LED Spot Bakery / CRI 82

L90 B50 50.000 h

L80 B50 100.000 h L80 B20 50.000 h

832579

28.1 W

≤19

50°

2660 lm

94.66 lm/W

109.90 lm/W

Wide Flood

220 - 240 V / 50 - 60 Hz

## Dimensions / Weights

Type of protection

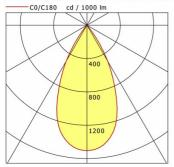
Length	212 mm
Width	96 mm
Height	164 mm
Diameter of light head	96 mm
Net weight	1.16 kg
Gross weight	1.22 kg

## Track-Mounted Spotlights · Scout Next

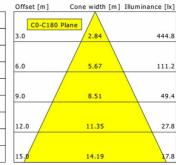
# SCOUT 203.50.2/B

# SCOUT 203.50.2/B

Scout Next (1xLED 28W BAKERY 2660Im 50°)



	C0	C90	C180	C270	
0°	1505	1505	1505	1505	
15°	1282	1282	1282	1282	
30°	502	502	502	502	
45°	9	9	9	9	
60°	1	1	1	1	
75°	0	0	0	0	
90°	0	0	0	0	
cd / 1000 lm					



η	LED		
Efficiency	95 lm/W ↓ 100% / ↑ 0% 28 W		
Direct/Indirect			
System Power			
UGR	X=4H, Y=8H		
Reflection factors	70/50/20		
UGR C0/C180	19.3		
UGR C90/C270	19.3		
CIE Flux Codes	99 100 100 100 100		
Ra/CRI			

LOVE TO SHINE

## Accessories



ST-A 10/9000A-1-ST surface-mounted track ONETrack Advance with data bus (length: 1000 mm)



ST-A 20/9000A-2-ST surface-mounted track ONETrack Advance with data bus (length: 2000 mm)



ST-A 30/9000A-3-ST surface-mounted track ONETrack Advance with data bus (length: 3000 mm)



ST-A 40/9000A-4-ST surface-mounted track ONETrack Advance with data bus (length: 4000 mm)



ST-A MONO/9000-BPU-D 3-phase surface-mounted monopoint with bus option



ST-E 10/9000-1-R recessed track ONETrack with data bus (length: 1000 mm)



ST-E 20/9000-2-R recessed track ONETrack with data bus (length: 2000 mm)



ST-E 30/9000-3-R recessed track ONETrack with data bus (length: 3000 mm)



ST-E 40/9000-4-R recessed track ONETrack with data bus (length: 4000 mm)



ST-E MONO/9000-BPU-D 3-phase recessed monopoint with bus option



**ZBK 13** anti-glare flaps



ZBW 87 honeycomb louvre

