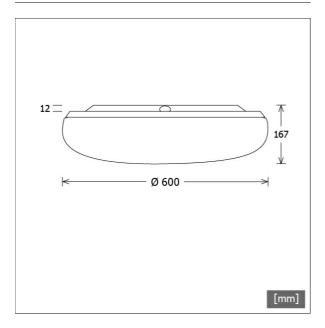
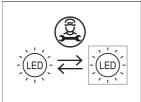
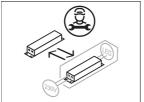
TIBI-A 600.3840/DALI



Colours	Article no.	EAN		
alu	649123	7320043256763		
black	649124	7320043256848		











• surface-mounted luminaire in superellip shape for ceiling or wall mounting









with uniformly round light distribution

- available with decorative ring in brushed or black aluminium
- light component: direct 87% / indirect 13%
- outstanding ease of maintenance
- no UV and thermal emissions
- luminaire body made of shiny opal acrylic glass (removable via bayonet catch)
- ceiling plate with integrated LED technology for screw mounting
- 5-pole terminal block

Description

• ballast (LED converter DALI, dimmable) integrated

Lighting data / Norms

Lamps LED Modul/CRI 80 / 4000 K

Lifetime L100 B50 50.000 h

System power 29.0 W Luminaire luminous flux 3880 lm System efficiency 133.79 lm/W

UGR class

Supply voltage 220 - 240 V / 50 - 60 Hz

Protection class Type of protection IP20

Dimensions / Weights

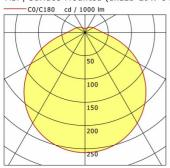
Outer diameter 600 mm Height 167 mm Net weight 6.00 kg Gross weight 6.30 kg

LTS LOVE TO SHINE


TIBI-A 600.3840/DALI

TIBI-A 600.3840/DALI

Tibi | Surface-Mounted (1xLED 29W 840/4000K 3880lm)



58 25 34	258 225 134	25 22 13	25	258 225 134
34	134		-	
		13	34	134
8	12.21			
	38	3	8	38
0	20	2	0	20
2	12	1	2	12
В	8	8	3	8



η	LED		
Efficiency	134 lm/W ↓ 87% / ↑ 13%		
Direct/Indirect			
System Power	29 W		
UGR	X=4H, Y=8H		
Reflection factors	70/50/20		
UGR C0/C180	19.2		
UGR C90/C270	19.2		
CIE Flux Codes	41 71 90 87 100		
Ra/CRI	>80		

LTS

Accessories



ZB-OR DONGLEOrganic Response IR dongle kit



ZB-OR GATEWAYOrganic Response IoT Gateway Cascade Series



ZB-OR-A SENSOROrganic Response sensor for surface mounting