DWI-A 105.1498.840/DALI





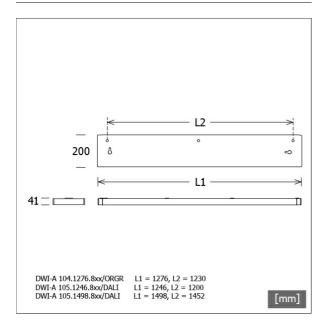


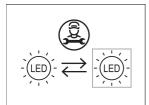


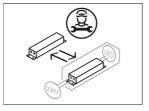




Colours	Article no.	EAN
white	667594	4043544768940







Description

- dimmable ceiling luminaire in rectangular design for direct lighting of workplaces
- outstanding ease of maintenance
- no UV and thermal emissions
- housing made from sheet steel
- die-cast end covers with cable inlet for mains connection cable (1-phase through-wiring possible)
- anti-glare technology with double optics made from polycarbonate
- diffuser made from microprismatic acrylic glass with matt foil
- · direct screw mounting on ceiling
- 5-pole terminal block
- ballast (LED converter) integrated (with DALI dimming)

Standard options



Lighting data / Norms

LED Modul / CRI 80 / 4000 K

Lifetime L100 B50 50.000 h

System power43.0 WLuminaire luminous flux5600 lmSystem efficiency130.23 lm/WUGR class≤19

Supply voltage 220 - 240 V / 50 - 60 Hz

Protection class I
Type of protection IP20

Dimensions / Weights

 Length
 1498 mm

 Width
 200 mm

 Height
 41 mm

 Net weight
 6.00 kg

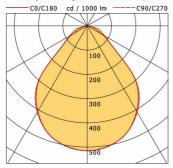
 Gross weight
 6.36 kg

Ceiling and Pendant Luminaires rectangular · Dwide Ceiling

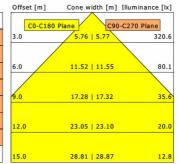


DWI-A 105.1498.840/DALI

Dwide | Decke (1xLED 43W 840/4000K 5600lm)



5 515 1 491 7 411 3 234	1 49:	1 491 7 411
7 411	1 40	7 411
3 234	233	3 234
- 2		
72	83	72
7 23	37	23
0	0	0



п	LED
Efficiency	130 lm/W
Direct/Indirect	↓ 100% / ↑ 0%
System Power	43 W
UGR	X=4H, Y=8H
Reflection factors	70/50/20
UGR C0/C180	18.8
UGR C90/C270	18.0
CIE Flux Codes	65 90 98 100 100
Ra/CRI	>80

IT