DWI-A 304.1246.830/DALI





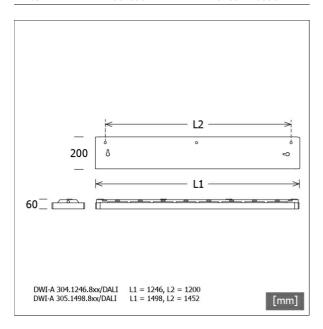


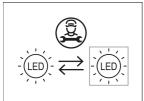


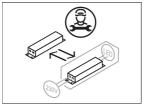




Colours	Article no.	EAN
white	667595	4043544768957







Description

- dimmable ceiling luminaire in rectangular design for direct-indirect lighting of workplaces
- low indirect light component for ceiling lighting
- outstanding ease of maintenance
- no UV and thermal emissions
- · housing made from sheet steel
- die-cast end covers with cable inlet for mains connection cable (1-phase through-wiring possible)
- anti-glare technology with double optics made from polycarbonate
- diffuser for direct light component made from microprismatic acrylic glass with matt foil, diffuser for indirect light component made from opal acrylic glass
- · direct screw mounting on ceiling
- 5-pole terminal block
- ballast (LED converter) integrated (with DALI dimming)

Standard options



Lighting data / Norms

 Lamps
 LED Modul / CRI 80 / 3000 K

 Lifetime
 L100 B50 50.000 h

System power40.0 WLuminaire luminous flux4380 lmSystem efficiency109.50 lm/WUGR class≤19

Supply voltage 220 - 240 V / 50 - 60 Hz

Protection class I
Type of protection IP20

Dimensions / Weights

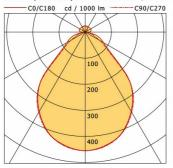
Length1246 mmWidth200 mmHeight60 mmNet weight5.70 kgGross weight5.96 kg

Ceiling and Pendant Luminaires rectangular · Dwide Ceiling

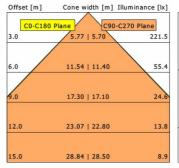


DWI-A 304.1246.830/DALI

Dwide | Decke (1xLED 40W 830/3000K 4380lm)



	C0	C90	C180	C270
0°	455	455	455	455
30°	351	356	351	356
60°	81	65	81	65
90°	13	0	13	0
120°	25	10	25	10
150°	23	18	23	18
180°	24	24	24	24



η	LED		
Efficiency	110 lm/W		
Direct/Indirect	↓ 89% / ↑ 11%		
System Power	40 W		
UGR	X=4H, Y=8H		
Reflection factors	70/50/20		
UGR C0/C180	18.1		
UGR C90/C270	16.7		
CIE Flux Codes	64 89 98 89 100		
Ra/CRI	>80		

LTS